# General use electronic governor BA6220

The BA6220 is a monolithic IC designed for controlling the speed of general-purpose DC motors.

The IC consists of a reference voltage generator, current multiplier, comparator, and start-up circuit. The speed of DC motor is controlled by detecting the counter-electromotive force generated by the motor.

Various DC motors can be driven by changing the external constants. A large power dissipation is allowed by grounding the pin connected with the IC substrate.

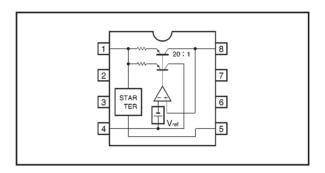
#### Applications

Radio cassette tape recorders

# Features

- 1) Wide range of operating voltage.  $(3.5 \sim 16 \text{V})$
- 2) Large starting torque at low supply voltage.
- 3) Large power dissipation allowable by using the PCB as a heat sink.
- Various DC motors can be driven by changing the external constants.

#### Block diagram



### ■Absolute maximum ratings (Ta = 25°C)

Parameter	Symbol	Limits	Unit	Conditions	
Power supply voltage	Vcc	18	V	_	
Power dissipation	Pd	1.4*	W	PCB: 9cm2 t=1.0	

<sup>\*</sup> Reduced by 11.2 mW for each increase in Ta of 1°C over 25°C.

### • Recommended operating conditions (Ta = 25°C)

Parameter	Symbol	Min.	Тур.	Max.	Unit	Conditions	
Power supply voltage	Vcc	3.5	_	16	٧	Load: 8g - cm	

Motor driver ICs BA6220

# ●Electrical characteristics (unless otherwise noted, Ta = 25°C and Vcc = 12V)

Parameter	Symbol	Min.	Тур.	Max.	Unit	Conditions	Measurement circuit
Bias current	l <sub>4</sub>	0.5	0.8	1.2	mA	R <sub>M</sub> =180 Ω	Fig.1 (d)
Output saturation voltage	Vsat	_	1.5	2.0	٧	Vcc=4.2V, R <sub>M</sub> =4.4Ω	Fig.1 (c)
Reference voltage	Vref	1.10	1.27	1.40	٧	I <sub>M</sub> =10mA	Fig.1 (a)
Current constant	К	18	20	22	_	R <sub>M1</sub> =44Ω, R <sub>M2</sub> =33Ω	Fig.1 (b)
Reference voltage characteristic	$\frac{\Delta V_{ref}}{V_{ref}} /\!\! \Delta V_{CC}$	_	0.06	_	%/V	Iм=100mA, Vcc=6.3~16V	Fig.1 (a)
Current constant voltage characteristic	$\frac{\Delta K}{K} \Delta V_{CC}$	_	0.4	_	%/V	I <sub>M</sub> =100mA, V <sub>CC</sub> =6.3~16V	Fig.1 (b)
Reference voltage current characteristic	$\frac{\Delta V_{ref}}{V_{ref}} / \Delta I_{M}$	_	-0.02	_	% / mA	Iм=30~200mA	Fig.1 (a)
Current constant current characteristic	<u>\Delta K</u> \sqrt{\Delta Im}	_	-0.02	_	% / mA	Iм=30~200mA	Fig.1 (b)
Reference voltage temperature characteristic	$\frac{\Delta V_{ref}}{V_{ref}} \Delta T_a$	_	0.01	_	%/°C	I <sub>M</sub> =100mA, T <sub>a</sub> =−25~75°C	Fig.1 (a)
Current ratio temperature characteristic	<u>ΔΚ</u> /ΔΤα	_	0.01	_	%/°C	I <sub>M</sub> =100mA, T <sub>a</sub> =−25~75°C	Fig.1 (b)

# Measurement circuits

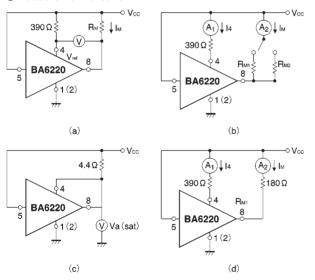


Fig.1

# Application example

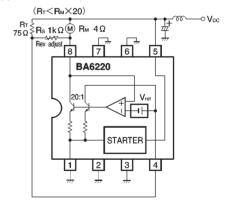
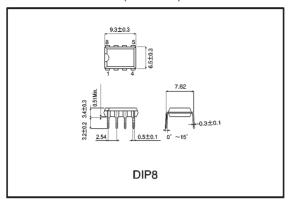


Fig.2

Motor driver ICs BA6220

# ●External dimensions (Units: mm)



# This datasheet has been downloaded from:

www. Data sheet Catalog.com

Datasheets for electronic components.