Old Company Name in Catalogs and Other Documents

On April 1st, 2010, NEC Electronics Corporation merged with Renesas Technology Corporation, and Renesas Electronics Corporation took over all the business of both companies. Therefore, although the old company name remains in this document, it is a valid Renesas Electronics document. We appreciate your understanding.

Renesas Electronics website: http://www.renesas.com

April 1st, 2010 Renesas Electronics Corporation

Issued by: Renesas Electronics Corporation (http://www.renesas.com)

EOL announ

Send any inquiries to http://www.renesas.com/inquiry.



Notice

- 1. All information included in this document is current as of the date this document is issued. Such information, however, is subject to change without any prior notice. Before purchasing or using any Renesas Electronics products listed herein, please confirm the latest product information with a Renesas Electronics sales office. Also, please pay regular and careful attention to additional and different information to be disclosed by Renesas Electronics such as that disclosed through our website.
- Renesas Electronics does not assume any liability for infringement of patents, copyrights, or other intellectual property rights
 of third parties by or arising from the use of Renesas Electronics products or technical information described in this document.
 No license, express, implied or otherwise, is granted hereby under any patents, copyrights or other intellectual property rights
 of Renesas Electronics or others.
- 3. You should not alter, modify, copy, or otherwise misappropriate any Renesas Electronics product, whether in whole or in part.
- 4. Descriptions of circuits, software and other related information in this document are provided only to illustrate the operation of semiconductor products and application examples. You are fully responsible for the incorporation of these circuits, software, and information in the design of your equipment. Renesas Electronics assumes no responsibility for any losses incurred by you or third parties arising from the use of these circuits, software, or information.
- 5. When exporting the products or technology described in this document, you should comply with the applicable export control laws and regulations and follow the procedures required by such laws and regulations. You should not use Renesas Electronics products or the technology described in this document for any purpose relating to military applications or use by the military, including but not limited to the development of weapons of mass destruction. Renesas Electronics products and technology may not be used for or incorporated into any products or systems whose manufacture, use, or sale is prohibited under any applicable domestic or foreign laws or regulations.
- 6. Renesas Electronics has used reasonable care in preparing the information included in this document, but Renesas Electronics does not warrant that such information is error free. Renesas Electronics assumes no liability whatsoever for any damages incurred by you resulting from errors in or omissions from the information included herein.
- 7. Renesas Electronics products are classified according to the following three quality grades: "Standard", "High Quality", and "Specific". The recommended applications for each Renesas Electronics product depends on the product's quality grade, as indicated below. You must check the quality grade of each Renesas Electronics product before using it in a particular application. You may not use any Renesas Electronics product for any application categorized as "Specific" without the prior written consent of Renesas Electronics. Further, you may not use any Renesas Electronics product for any application for which it is not intended without the prior written consent of Renesas Electronics. Renesas Electronics shall not be in any way liable for any damages or losses incurred by you or third parties arising from the use of any Renesas Electronics product for an application categorized as "Specific" or for which the product is not intended where you have failed to obtain the prior written consent of Renesas Electronics. The quality grade of each Renesas Electronics product is "Standard" unless otherwise expressly specified in a Renesas Electronics data sheets or data books, etc.
 - "Standard": Computers; office equipment; communications equipment; test and measurement equipment; audio and visual equipment; home electronic appliances; machine tools; personal electronic equipment; and industrial robots.
 - "High Quality": Transportation equipment (automobiles, trains, ships, etc.); traffic control systems; anti-disaster systems; anti-crime systems; safety equipment; and medical equipment not specifically designed for life support.
 - "Specific": Aircraft; aerospace equipment; submersible repeaters; nuclear reactor control systems; medical equipment or systems for life support (e.g. artificial life support devices or systems), surgical implantations, or healthcare intervention (e.g. excision, etc.), and any other applications or purposes that pose a direct threat to human life.
- 8. You should use the Renesas Electronics products described in this document within the range specified by Renesas Electronics, especially with respect to the maximum rating, operating supply voltage range, movement power voltage range, heat radiation characteristics, installation and other product characteristics. Renesas Electronics shall have no liability for malfunctions or damages arising out of the use of Renesas Electronics products beyond such specified ranges.
- 9. Although Renesas Electronics endeavors to improve the quality and reliability of its products, semiconductor products have specific characteristics such as the occurrence of failure at a certain rate and malfunctions under certain use conditions. Further, Renesas Electronics products are not subject to radiation resistance design. Please be sure to implement safety measures to guard them against the possibility of physical injury, and injury or damage caused by fire in the event of the failure of a Renesas Electronics product, such as safety design for hardware and software including but not limited to redundancy, fire control and malfunction prevention, appropriate treatment for aging degradation or any other appropriate measures. Because the evaluation of microcomputer software alone is very difficult, please evaluate the safety of the final products or system manufactured by you.
- 10. Please contact a Renesas Electronics sales office for details as to environmental matters such as the environmental compatibility of each Renesas Electronics product. Please use Renesas Electronics products in compliance with all applicable laws and regulations that regulate the inclusion or use of controlled substances, including without limitation, the EU RoHS Directive. Renesas Electronics assumes no liability for damages or losses occurring as a result of your noncompliance with applicable laws and regulations.
- 11. This document may not be reproduced or duplicated, in any form, in whole or in part, without prior written consent of Renesas Electronics
- 12. Please contact a Renesas Electronics sales office if you have any questions regarding the information contained in this document or Renesas Electronics products, or if you have any other inquiries.
- (Note 1) "Renesas Electronics" as used in this document means Renesas Electronics Corporation and also includes its majority-owned subsidiaries.
- (Note 2) "Renesas Electronics product(s)" means any product developed or manufactured by or for Renesas Electronics.



HA13173AH

Multiple Voltage Regulator for Car Audio

REJ03F0227-0100 Rev.1.00 Jan 16, 2007

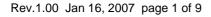
Description

The HA13173AH is a multiple voltage regulator for car audio system. This IC has 5.0 V output for a microcontroller, 3.3 V output for a Digital Signal Processor, 8.0 V output for CD driver, 8.4 V output for audio control, 8.4 V output for illuminations, and high side switch output for external output.

The HA13173AH also has FREG that is possible to control external PNP transistor. It is adjustable output voltage by changing an external resistor.

Functions

- Standby current is 100 μA max.
- The Vdd output for microcontroller has backup function, by independent power supply line.
- Low saturation output (PNP output) used for audio output.
- Output current limit circuit to avoid device destruction caused by shorted output, etc.
- High surge input protector against VB and VBUP.
- Built in a thermal shutdown circuit to prevent against the thermal destruction.
- The package is PRSS0015DA-C (SP-15TGV).

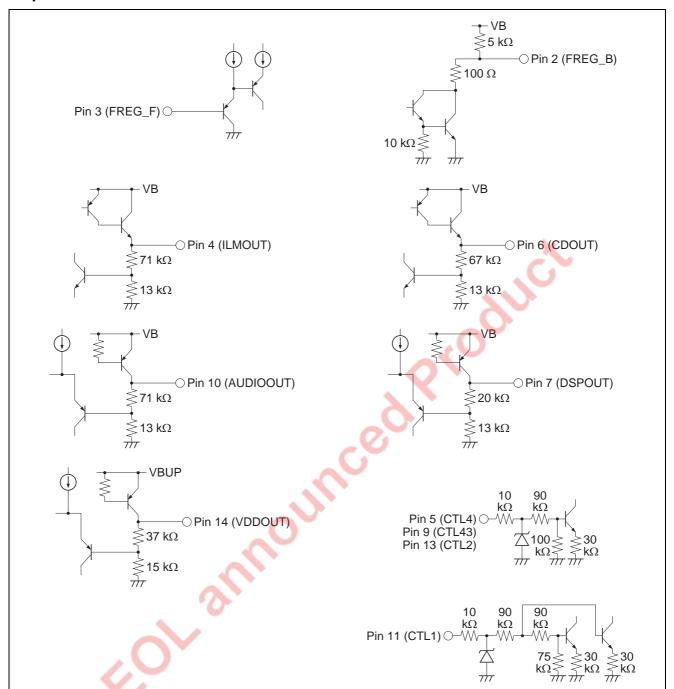




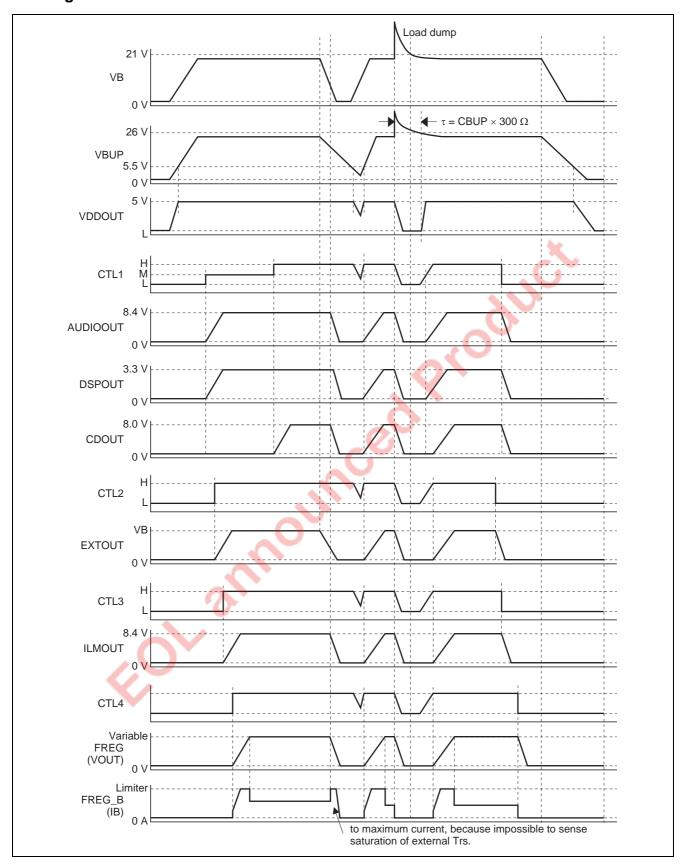
Pin Description

Pin			Protection				
No.	Pin Name	Specification	Normal	TSD ON	VB = 24 V	VB = 50 V	
1	GND	Ground	_	_	_	_	
2	FREG_B	External transistor bias operation	Available	Available	Off	Off	
3	FREG_F	FREG feed back terminal	Available	Available	Off	Off	
4	ILM OUT	8.4 V output for ILM/500 mA max	Available	Off	Off	Off	
5	CTL4	FREG control terminal	Available	Available	Not	Not	
					available	available	
6	CD OUT	8.0 V output for CD/1.3 A max	Available	Off	Off	Off	
7	DSP OUT	3.3 V output for DSP/250 mA max	Available	Off	Off	Off	
8	VB	Battery	_	_	_	_	
9	CTL3	ILM control terminal	Available	Not	Not	Not	
				available	available	available	
10	AUDIO OUT	8.4 V output for AUDIO/500 mA max	Available	Off	Off	Off	
11	CTL1	DSP, CD, AUDIO control terminal	Available	Not	Not	Not	
				available	available	available	
12	EXT OUT	High side output/600 mA max	Available	Off	Off	Off	
13	CTL2	EXT control terminal	Available	Not	Not	Not	
				available	available	available	
14	VDD OUT	5.0 V output for microcontroller	On	On	On	Off	
15	VBUP	Back up	-0	_			

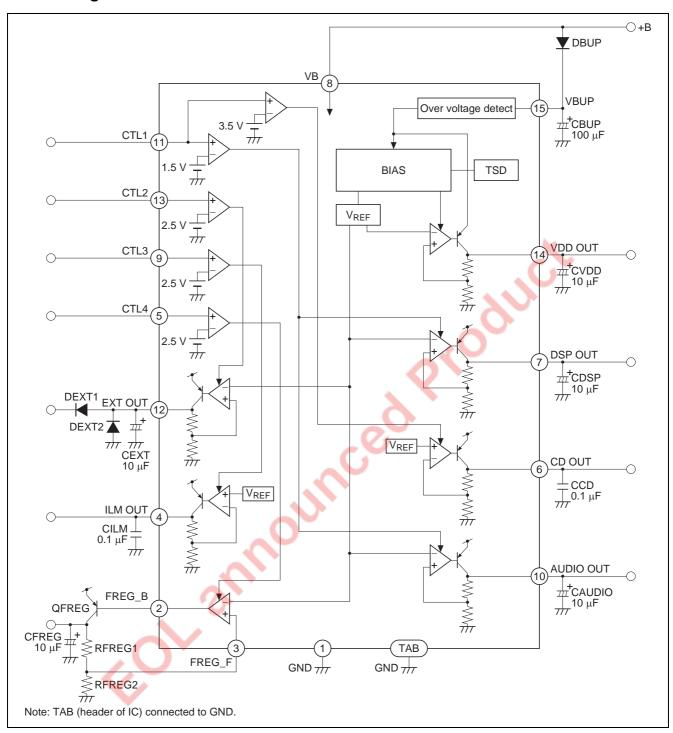
Equivalent Circuit



Timing Chart



Block Diagram



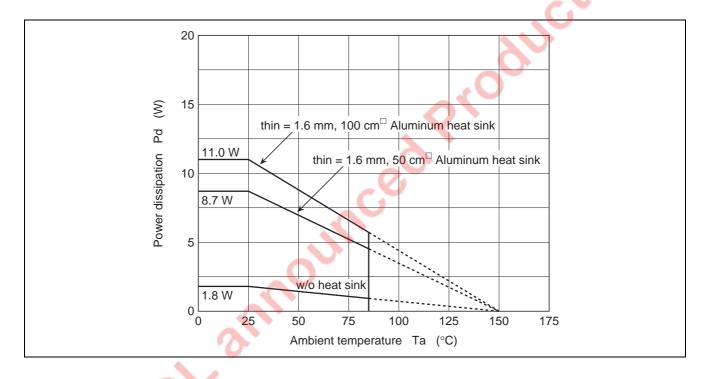
Absolute Maximum Ratings

 $(Ta = 25^{\circ}C)$

Item	Symbol	Rating	Unit	Note
Operating power supply voltage 1	Vcc1	19	V	
Operating power supply voltage 2	Vcc2	24	V	1
Peak voltage	Vcc(PEAK)	50	V	2
Power dissipation	Pd	36	W	3
Junction temperature	Tj	150	°C	
Operating temperature	Topr	-40 to +85	°C	
Storage temperature	Tstg	-55 to +125	°C	

Notes: Recommended power supply voltage range 10 to 16 V.

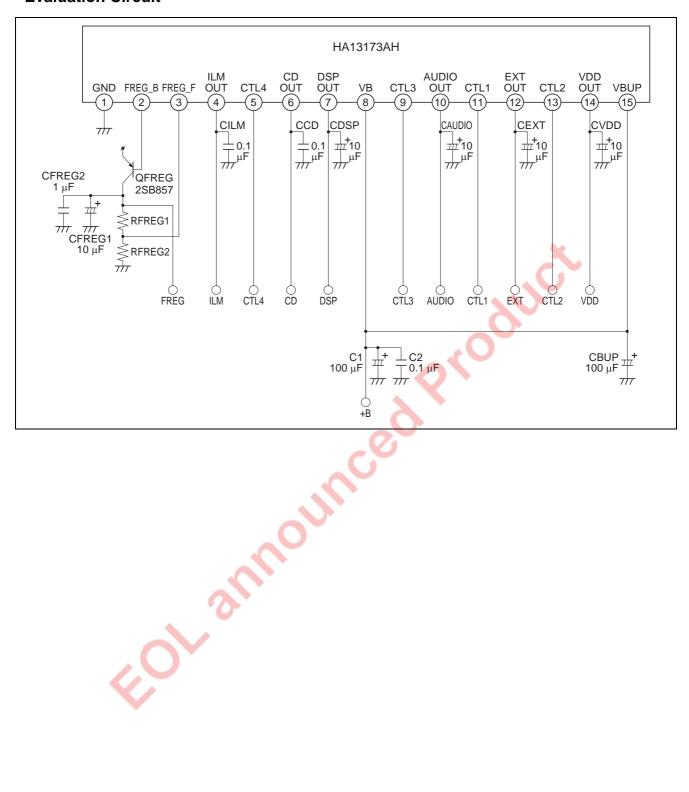
- 1. Applied time is less than 60 s.
- 2. Surge pulse as input.
- 3. Ta = 25°C.: Permissible power dissipation when using a heat sink of infinite area. Refer to the derating curves below.



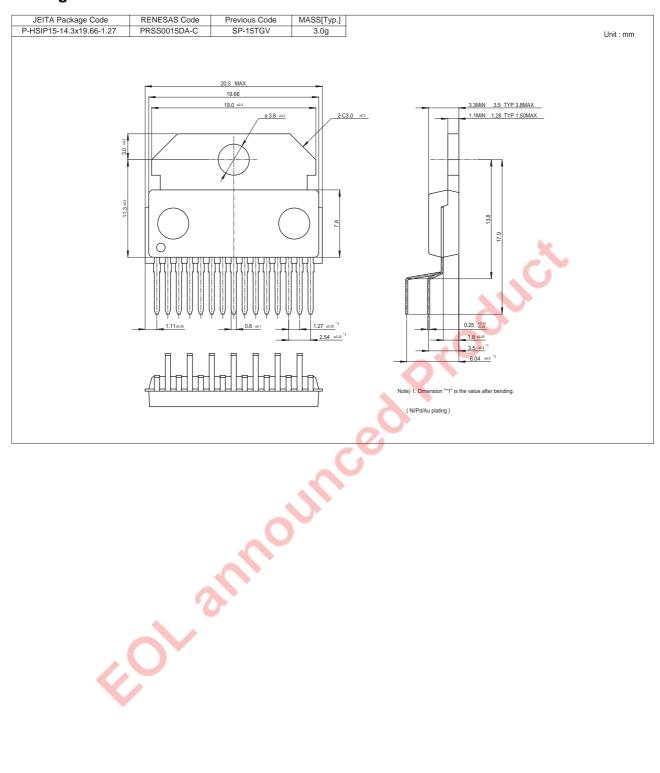
Electrical Characteristics

Item		Symbol	Min	Тур	Max	Unit	Test Condition
Standby current		IST	_	65	100	μА	CTL1, 2, 3, 4 = 0 V
CTL1 L level (DSP, AUDIO, CD OFF)		VC1L	0.0	_	1.0	V	
CTL1 M level (DSP, AUDIO ON, CD OFF)		VC1M	2.0	_	3.0	V	
CTL1 H level (DSP, AUDIO, CD ON)		VC1H	4.0	_	6.0	V	
CTL2 L level (EXT OFF)		VC2L	0.0	_	2.0	V	
CTL2 H le	evel (EXT ON)	VC2H	3.0	_	6.0	V	
CTL3 L le	evel (ILM OFF)	VC3L	0.0	_	2.0	V	
CTL3 H le	evel (ILM ON)	VC3H	3.0	_	6.0	V	
CTL4 L le	evel (FREG OFF)	VC4L	0.0	_	2.0	V	
CTL4 H level (FREG ON)		VC4H	3.0	_	6.0	V	
VDD	Output voltage	Vo1	4.75	5.00	5.25	V	Io1 = 160 mA
OUT	Voltage regulation	ΔVo11	1	10	50	mV	Vcc = 10 to 16 V, lo1 = 160 mA
	Load regulation	ΔVo12		50	100	mV	Io1 = 0 to 160 mA
	Minimum I/O voltage differential	ΔVo13		0.4	0.9	V	lo1 = 160 mA
	Output current capacity	lo1	200	400	_	mA	Vo1 ≥ 4.7 V
	Ripple rejection ratio	SVR1	45	55		dB	f = 100 Hz, lo1 = 160 mA
CD	Output voltage	Vo2	7.6	8.0	8.4	V	lo2 = 1.0 A
OUT	Voltage regulation	ΔVo21	_	40	100	mV 🥒	Vcc = 10 to 16V, lo2 = 1.0 A
	Load regulation	ΔV021		70	150	mV	lo2 = 10m to 1.0 A
	Minimum I/O voltage	ΔVo23		1.0	1.5	V	lo2 = 1.0 A
	differential					7	
	Output current capacity	lo2	1.3	2.0		mA	Vo2 ≥ 7.6 V
	Ripple rejection ratio	SVR2	40	50	a	dB	f = 100 Hz, Io2 = 1.0 A
AUDIO	Output voltage	Vo3	8.1	8.4	8.7	V	Io3 = 400 mA
OUT	Voltage regulation	∆Vo31	_	30	90	mV	Vcc = 10 to 16 V, lo3 = 400 mA
	Load regulation	ΔVo32	_	100	200	mV	lo3 = 10 to 400 mA
	Minimum I/O voltage differential	ΔVo33	_	0.4	0.9	V	lo3 = 400 mA
	Output current capacity	lo3	500	850	_	mA	Vo3 ≥ 8.1 V
	Ripple rejection ratio	SVR3	45	50	_	dB	f = 100 Hz, Io3 = 400 mA
DSP	Output voltage	Vo4	3.1	3.3	3.5	V	Io4 = 200 mA
OUT	Voltage regulation	ΔV041	_	40	100	mV	Vcc = 10 to 16 V, lo4 = 200 mA
	Load regulation	ΔV042	_	50	100	mV	Io4 = 0 to 200 mA
	Output current capacity	lo4	250	500	_	mA	Vo4 ≥ 3.1 V
	Ripple rejection ratio	SVR4	45	55	_	dB	f = 100 Hz, Io4 = 200 mA
ILM	Output voltage	Vo5	8.0	8.4	8.8	V	Io5 = 400 mA
OUT	Voltage regulation	ΔVo51		40	100	mV	Vcc = 10 to 16 V, lo5 = 400 mA
	Load regulation	ΔV052	_	70	150	mV	Io5 = 10 to 400 mA
	Minimum I/O voltage differential	∆Vo53	_	1.0	1.3	V	lo5 = 400 mA
	Output current capacity	lo5	500	900	_	mA	Vo5 ≥ 8.0 V
	Ripple rejection ratio	SVR5	40	50	_	dB	f = 100 Hz, lo5 = 400 mA
EXT	Minimum I/O voltage	ΔVo61	_	0.6	1.0	V	Vcc = 10 to 16 V, lo6 = 480 mA
OUT	differential						
	Load regulation	∆Vo62		200	400	mV	Io6 = 10 to 480 mA
	Output current capacity	lo6	600	900	_	mA	Vo61 ≤ 1.0 V
FREG	FREG_F Output voltage	VFF7	1.17	1.23	1.29	V	Iload (external PNP) = 400 mA
OUT	FREG_F Voltage regulation	ΔVFF71	_	10	25	mV	Vcc = 10 to 16 V, Iload = 400 mA
	FREG_F Load regulation	ΔVFF72	_	10	25	mV	Iload = 10 to 400 mA
	FREG_B Output current capacity	IFB7	30	30	_	mA	VFF ≥ 1.17 V
	FREG_F input bias current	IFF7		50	300	nA	
							L

Evaluation Circuit



Package Dimensions



Renesas Technology Corp. Sales Strategic Planning Div. Nippon Bldg., 2-6-2, Ohte-machi, Chiyoda-ku, Tokyo 100-0004, Japan

- Renesas Technology Corp. Sales Strategic Planning Div. Nippon Bldg., 2-6-2, Ohte-machi, Chiyoda-ku, Tokyo 100-0004, Japan

 Notes:

 1. This document is provided for reference purposes only so that Renesas customers may select the appropriate Renesas products for their use. Renesas neither makes warranties or representations with respect to the accuracy or completeness of the information in this document nor grants any license to any intellectual property rights or any other rights of Renesas or any third party with respect to the information in this document.

 2. Renesas shall have no liability for damages or infringement of any intellectual property or other rights arising out of the use of any information in this document, but not timited to, product data, diagrams, charts, programs, algorithms, and application circuit examples.

 3. You should not use the products or the technology described in this document for the purpose of military applications such as the development of weapons of mass and regulations, and procedures required by such laws and regulations and procedures required by such laws and regulations, and procedures required by such laws and regulations and procedures required by such laws and regulations, and procedures required by such laws and regulations, and procedures required by such laws and regulations. All procedures required by such laws and regulations and procedures required by such laws and regulations, and procedures required by such laws and regulations. All procedures required by such laws and regulations and procedures required by such laws and regulations, and procedures required by such laws and regulations, and procedures are such as a second required by the products of the date of th



RENESAS SALES OFFICES

http://www.renesas.com

Refer to "http://www.renesas.com/en/network" for the latest and detailed information.

Renesas Technology America, Inc.

450 Holger Way, San Jose, CA 95134-1368, U.S.A Tel: <1> (408) 382-7500, Fax: <1> (408) 382-7501

Renesas Technology Europe Limited
Dukes Meadow, Millboard Road, Bourne End, Buckinghamshire, SL8 5FH, U.K.
Tel: <44> (1628) 585-100, Fax: <44> (1628) 585-900

Renesas Technology (Shanghai) Co., Ltd. Unit 204, 205, AZIACenter, No.1233 Lujiazui Ring Rd, Pudong District, Shanghai, China 200120 Tel: <86> (21) 5877-1818, Fax: <86> (21) 6887-7898

Renesas Technology Hong Kong Ltd.
7th Floor, North Tower, World Finance Centre, Harbour City, 1 Canton Road, Tsimshatsui, Kowloon, Hong Kong Tel: <852> 2265-6688, Fax: <852> 2730-6071

Renesas Technology Taiwan Co., Ltd. 10th Floor, No.99, Fushing North Road, Taipei, Taiwan Tel: <886> (2) 2715-2888, Fax: <886> (2) 2713-2999

Renesas Technology Singapore Pte. Ltd.
1 Harbour Front Avenue, #06-10, Keppel Bay Tower, Singapore 098632 Tel: <65> 6213-0200, Fax: <65> 6278-8001

Renesas Technology Korea Co., Ltd. Kukje Center Bldg. 18th Fl., 191, 2-ka, Hangang-ro, Yongsan-ku, Seoul 140-702, Korea Tel: <82> (2) 796-3115, Fax: <82> (2) 796-2145

Renesas Technology Malaysia Sdn. Bhd
Unit 906, Block B, Menara Amcorp, Amcorp Trade Centre, No.18, Jalan Persiaran Barat, 46050 Petaling Jaya, Selangor Darul Ehsan, Malaysia Tel: <603> 7955-9390, Fax: <603> 7955-9510