

2x5mm BI-COLOR INDICATOR LAMP

P/N: L-119EGWT

HIGH EFFICIENCY RED

PAGE: 1 OF 3

GREEN

Features

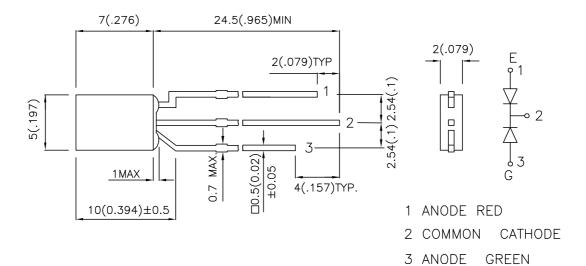
- •UNIFORM LIGHT OUTPUT.
- •LOW POWER CONSUMPTION.
- •3 LEADS WITH ONE COMMON LEAD.
- •I.C. COMPATIBLE.
- •LONG LIFE SOLID STATE RELIABILITY.
- RoHS COMPLIANT.

Description

The High Efficiency Red source color devices are made With Gallium Arsenide Phosphide on Gallium Phosphide Orange Light Emitting Diode.

The Green source color devices are made with Gallium Phosphide Green Light Emitting Diode.

Package Dimensions



Notes:

- All dimensions are in millimeters (inches).
- 2. Tolerance is ±0.25(0.01") unless otherwise noted.
- 3. Lead spacing is measured where the lead emerge from the package.

4. Specifications are subject to change without notice.

SPEC NO: DSAE4309 REV NO: V.5 DATE: NOV/16/2005

APPROVED: J. Lu CHECKED: Allen Liu DRAWN: F.LI

Kingbright

Selection Guide

Part No.	Dice	Lens Type	lv (mcd) @ 20mA		Viewing Angle
			Min.	Тур.	201/2
L-119EGWT	HIGH EFFICIENCY RED (GaAsP/GaP)	WHITE DIFFUSED	7	20	110°
	GREEN (GaP)	WHITE DIFFOSED	4	12	

Note:

Electrical / Optical Characteristics at Ta=25°C

Symbol	Parameter	Device	Тур.	Max.	Units	Test Conditions
λpeak	Peak Wavelength	High Efficiency Red Green	627 565		nm	IF=20mA
λD	Dominant Wavelength	High Efficiency Red Green	625 568		nm	IF=20mA
Δλ1/2	Spectral Line Half-width	High Efficiency Red Green	45 30		nm	IF=20mA
С	Capacitance	High Efficiency Red Green	15 15		pF	VF=0V;f=1MHz
VF	Forward Voltage	High Efficiency Red Green	2.0 2.2	2.5 2.5	V	IF=20mA
IR	Reverse Current	High Efficiency Red Green		10 10	uA	VR = 5V

Absolute Maximum Ratings at T_A=25°C

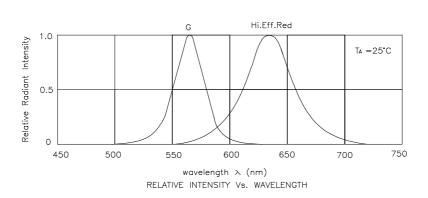
Parameter	High Efficiency Red	Green	Units		
Power dissipation	105	105	mW		
DC Forward Current	30	25	mA		
Peak Forward Current [1]	160	140	mA		
Reverse Voltage	5	5	V		
Operating/storage Temperature	-40°C To +85°C				
Lead Solder Temperature [2]	260°C For 3 Seconds				
Lead Solder Temperature [3] 260°C For 5 Seconds					

- 1. 1/10 Duty Cycle, 0.1ms Pulse Width.
 2. 2mm below package base.
- 3. 5mm below package base.

SPEC NO: DSAE4309 **REV NO: V.5** DATE: NOV/16/2005 PAGE: 2 OF 3 APPROVED: J. Lu **CHECKED: Allen Liu** DRAWN: F.LI

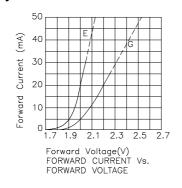
^{1.} θ 1/2 is the angle from optical centerline where the luminous intensity is 1/2 the optical centerline value.

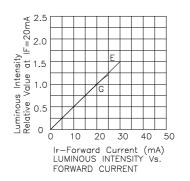
Kingbright

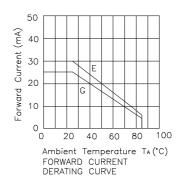


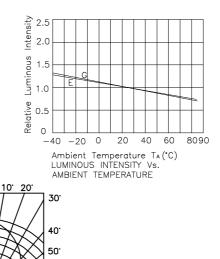
High Efficiency Red / Green

L-119EGWT









60[°] 70[°] 80[°]

90

Remarks:

If special sorting is required (e.g. binning based on forward voltage, luminous intensity/ luminous flux or wavelength), the typical accuracy of the sorting process is as follows:

SPATIAL DISTRIBUTION

0.7

- 1. Wavelength: +/-1nm
- 2. Luminous Intensity/ Luminous Flux: +/-15%
- 3. Forward Voltage: +/-0.1V

Note: Accuracy may depend on the sorting parameters.

SPEC NO: DSAE4309 REV NO: V.5 DATE: NOV/16/2005 PAGE: 3 OF 3
APPROVED: J. Lu CHECKED: Allen Liu DRAWN: F.LI