
# Pololu Simple Motor Controller 18v7 (Fully Assembled)



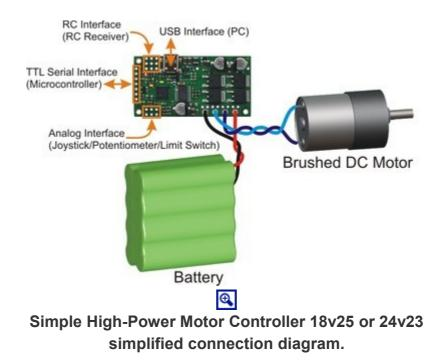
The Pololu Simple Controller 18v7 makes basic control of brushed DC motors easy, with our free Simple Motor Control Center software enabling quick configuration over USB. The controller supports four interface modes: USB, TTL serial, analog voltage, and hobby radio control (RC). This version operates from **5.5 to 30 V** and is efficient enough to deliver a continuous **7 A** (>30 A peak) without a heat sink. It ships with the power capacitor and connectors installed as shown.

Select options:



Simple Motor Controllers.

The Pololu Simple Motor Controllers are versatile, general-purpose motor controllers for brushed, DC motors. A wide operating range of up to 5.5–40V and the ability to deliver up to several hundred Watts in a small form factor make these controllers suitable for many motor control applications. With a variety of supported interfaces—USB for direct connection to a computer, TTL serial for use with embedded systems, RC hobby servo pulses for use as an RC-controlled electronic speed control (ESC), and analog voltages for use with a potentiometer or analog joystick—and a wide array of configurable settings, these motor controllers make it easy to add basic control of brushed DC motors to a variety of projects. Although this motor controller has many more features than competing products, a free configuration utility (for Windows 7, Vista, Windows XP, and Linux) simplifies initial setup of the device and allows for in-system testing and monitoring of the controller via USB.



## Key Features

• Simple bidirectional control of one DC brush motor.

•5.5 V to 30 V (18v7, 18v15, and 18v25) or 40 V (24v12 and 24v23) operating supply range.

•7 A to 25 A maximum continuous current output without a heat sink, depending on controller model

• Four communication or control options:

1. USB interface for direct connection to a PC.

2. Logic-level (TTL) serial interface for direct connection to microcontrollers or other embedded controllers.

3. Hobby radio control (RC) pulse width interface for direct connection to an RC receiver or <u>RC servo controller</u>.

4. 0–3.3 V analog voltage interface for direct connection to potentiometers and analog joysticks.

• Simple configuration and calibration over USB with free configuration program (Windows 7, Vista, Windows XP, and Linux compatible).

Aufu Simple Motor Control Center	No. 10 and and	R Public Simple Motor Control Center	saids and a
a BAR New Denks Help		File Balt View Device Help	
		Converted to: 10x10 40041 4004 3004 3004 3004 1029-0100 +	
Trant Delings   Note Delings   Advanced Delings		Sana Ford Selfrop Man Selfrop Attanced Selfrop	
ner East 67.35 1 yer Sand 71.25 1	The presence 21312 Real-free 11028 RC-free/paid 23 Brown Stageng-Inder 7 Davit Salvand-inder Tor	Gest heard Bear     Sand Natio     OC Radie       Yeak Natio     Wang Natio     Winne     Board Natio       In Sand Natio     Wang Natio     Winne     Board Natio     OC Radie       In Sand Natio     Wang Natio     Winne     Winne     Board Natio     OC Radie       In Sand Natio     Winne     Winne     Winne     Winne     OC Radie     OC Rad	
ad Darreb	Pagamet sharmal invalid No	These Billion Diversity	
Base     State     State       C1     State     State       C2     State     21/11     Mail       Marce     21/01     Mail     Mail       Marce     21/01     State     Mail       Marce     21/01     State     State       Marce     21/01     State     Mail       Marce     21/01     State     Mail       Marce     21/01     Mail     Mail	Les Washin Re	O Restantion (a) (a) (b) (b) (c) (c) (c) (c) (c) (c) (c) (c) (c) (c	Americ Satura Scattage C Statio public meter Maria Mantana Stravana a S Jakob S Statio S J
Set gaved when either or write/fox are changed Petium either to are other if a released	CKC (Associates)	© All sould: Cartert charvel value 2501	100 1x17.405x117

Note: A USB A to mini-B cable (not included) is required to connect this controller to a computer.

#### **Additional Features**

- Adjustable maximum acceleration and deceleration to limit electrical and mechanical stress on the system.
- Adjustable starting speed, maximum speed, and amount of braking when speed is zero.
- Optional safety controls to avoid unexpectedly powering the motor.
- Input calibration (learning) and adjustable scaling degree for analog and RC signals.
- Under-voltage shutoff with hysteresis for use with batteries vulnerable to overdischarging (e.g. LiPo cells).
- Adjustable over-temperature threshold and response.
- Adjustable PWM frequency from 1 kHz to 22 kHz (maximum frequency is ultrasonic, eliminating switching-induced audible motor shaft vibration).
- Error LED linked to a digital ERR output, and connecting the error outputs of multiple controllers together optionally causes all connected controllers to shut down when any one of them experiences an error.
- Field-upgradeable firmware.

#### • USB/Serial features:

 Controllable from a computer with native USB, via serial commands sent to the device's virtual serial (COM) port, or via TTL serial through the device's RX/TX pins. • Example code in C#, Visual Basic .NET, and Visual C++ is available in the <u>Pololu USB Software Development Kit</u>

• Optional CRC error detection to eliminate communication errors caused by noise or software faults.


• Optional command timeout (shut off motors if communication ceases).

• Supports automatic baud rate detection from 1200 bps to 500 kbps, or can be configured to run at a fixed baud rate.

Supports standard compact and Pololu protocols as well as the Scott
Edwards Mini SSC protocol and an ASCII protocol for simple serial control from a terminal program.

• Optional serial response delay for communicating with half-duplex controllers such as the Basic Stamp.

• Controllers can be easily chained together and to other Pololu serial motor and servo controllers to control hundreds of motors using a single serial line.



## e,

Two Pololu Simple Motor Controllers enable mixed RCcontrol of Dagu Wild Thumper 4WD all-terrain chassis.

• RC features:

ο 1/4 μs pulse measurement resolution.

• Works with RC pulse frequencies from 10 to 333 Hz.

• Configurable parameters for determining what constitutes an acceptable RC signal.

• Two RC channels allow for single-stick (mixed) motor control, making it easy to use two simple motor controllers in tandem on an RC-controlled differentialdrive robot. • RC channels can be used in any mode as limit or kill switches (e.g. use an RC receiver to trigger a kill switch on your autonomous robot).

Battery elimination circuit (BEC) jumper can power the RC receiver with 5 V or 3.3 V.

#### • Analog features:

- o 0.8 mV (12-bit) measurement resolution.
- Works with 0 to 3.3 V inputs.
- Optional potentiometer/joystick disconnect detection.

• Two analog channels allow for single-stick (mixed) motor control, making it easy to use two simple motor controllers in tandem on a joystick-controlled differential-drive robot.

• Analog channels can be used in any mode as limit or kill switches.


## Simple Motor Controller Comparison Table

The Simple Motor Controllers are available in several input voltage ranges and output current ranges:

	18v7	18v15	24v12	<u>18v25</u>	<u>24v23</u>
Absolute max voltage:	30 V	30 V	40 V	30 V	40 V
Recommende d max voltage:	24 V	24 V	34 V	24 V	34 V
Max continuous current w/o heat sink:	7 A	15 A	12 A	25 A	23 A
Width:	1.1" (2.8 cm)	1.1" (2.8 cm)	1.1" (2.8 cm)	1.2" (3.1 cm)	1.2" (3.1 cm)
Length:	2.1" (5.3 cm)	2.1" (5.3 cm)	2.1" (5.3 cm)	2.3" (5.8 cm)	2.3" (5.8 cm)
Weight <sup>(1)</sup> :	7 g	7 g	7 g	12 g	12 g
Available with connectors installed?	Yes	<u>Yes</u>	Yes	No	No

<sup>1</sup> This is the weight of the board without header pins or terminal blocks.

### Included Hardware

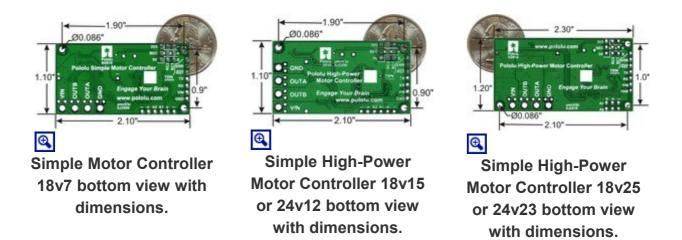


Most Simple Motor Controllers are available "fully assembled", with the power capacitor and connectors pre-installed, or with these components included but not soldered in. For example, a fully assembled 18v15 ships as shown in the left picture above, and an 18v15 with included hardware ships as shown in the right picture above (the included hardware consists of a power capacitor, a <u>40×1 straight 0.1" male header strip</u>, a <u>5mm-pitch 4-pin terminal block</u>, and a <u>blue shorting block</u>).

The connector-free version allows flexibility in choice of connectors and placement of the power capacitor (e.g. on the other side of the board) to accommodate compact installations or to make room for a heat sink.

**Note:** The power capacitor has a **significant** effect on performance; the included capacitor is the minimum size recommended, and bigger ones can be added if there is space. A bigger capacitor might be required if the power supply is poor or far (more than about a foot) from the controller.

The included terminal blocks are only rated for 15 A, so we recommend soldering thick wires directly to the connector-free version of the board and using <u>higher-</u> <u>current connectors</u> for applications that will exceed the terminal blocks' ratings.



**Warning:** Take proper safety precautions when using high-power electronics. Make sure you know what you are doing when using high voltages or currents! During normal operation, this product can get hot enough to burn you. Take care when handling this product or other components connected to it.