

Cree® 5-mm Round LED C513A-WSS/WSN Data Sheet

Round LEDs offer superior light output for excellent readability in sunlight and dependable performance. They provide extremely stable light output over long periods of time.

These lamps are made with an advanced optical-grade epoxy offering superior high-temperature and high-moisture-resistance performance in lighting and illumination applications.



FEATURES

- Size (mm): 5
- Color Temperatures (K):
 - » Cool White: Min. (4600) / Typical (9000)
- Luminous Intensity (mcd)
 - » C513A-WSS/WSN (2130-8200)
- Viewing Angle: 55 degree
- Lead-Free
- RoHS-Compliant

APPLICATIONS

- Torch
- Light Strip
- Channel Letter
- Retail Display Lighting



Absolute Maximum Ratings $(T_A = 25^{\circ}C)$

Items	Symbol	Absolute Maximum Rating	Unit	
Forward Current	$I_{_{\rm F}}$	30	mA	
Peak Forward Current Note	$I_{_{\mathrm{FP}}}$	100	mA	
Reverse Voltage	$V_{_{R}}$	5	V	
Power Dissipation	P_{D}	120	mW	
Operation Temperature	T_{opr}	-40 ~ +95	°C	
Storage Temperature	T_{stg}	-40 ~ +100	°C	
Lead Soldering Temperature	T _{sol}	Max. 260° C for 3 sec. max. (3 mm from the base of the epoxy bulb)		

Note: Pulse width ≤ 0.1 msec, duty $\leq 1/10$.

Typical Electrical & Optical Characteristics $(T_A = 25^{\circ}C)$

Characteristics		Symbol	Condition	Unit	Minimum	Typical	Maximum
Forward Voltage	WSN/WSS	$V_{_{\rm F}}$	$I_F = 20 \text{ mA}$	V		3.2	4.0
Reverse Current	WSN/WSS	I_R	$V_R = 5 V$	μА			100
Luminous Intensity	WSN/WSS	I_{V}	$I_F = 20 \text{ mA}$	mcd	2130	4000	
Chromaticity Coordinates	WSN/WSS	x	$I_F = 20 \text{ mA}$			0.2895	
		У	$I_F = 20 \text{ mA}$			0.2905	
50% Power Angle	WSN/WSS	201/2	$I_F = 20 \text{ mA}$	deg		55	



Intensity Bin Limit ($I_F = 20 \text{ mA}$)

Cool White (C513A-WSN/WSS)

Bin Code	Min. (mcd)	Max. (mcd)
V0	2130	3000
W0	3000	4180
X0	4180	5860
Y0	5860	8200

Tolerance of measurement of luminous intensity is $\pm 15\%$.

VF Bin Limit ($I_F = 20 \text{ mA}$)

Cool White (C513A-WSN/WSS)

Bin Code	Min. (V)	Max. (V)
27	2.8	3.0
28	3.0	3.2
29	3.2	3.4
2a	3.4	3.6
2b	3.6	3.8
2c	3.8	4.0

Tolerance of measurement of VF is ±0.05 V.

Color Bin Limit $(I_F = 20 \text{ mA})$

Bin Code	Sub- bin	x	у
	Wa	0.2545	0.2480
		0.2633	0.2410
		0.2545	0.2245
		0.2450	0.2290
		0.2633	0.2410
	\A/la	0.2720	0.2340
	Wb	0.2640	0.2200
14/4		0.2545	0.2245
W1		0.2545	0.2480
	\A/-	0.2640	0.2670
	Wc	0.2720	0.2575
		0.2633	0.2410
		0.2633	0.2410
	747	0.2720	0.2575
	Wd	0.2800	0.2480
		0.2720	0.2340
		0.2640	0.2670
	We	0.2735	0.2860
	we	0.2808	0.2740
		0.2720	0.2575
		0.2720	0.2575
	Wf	0.2808	0.2740
	VVT	0.2880	0.2620
W2		0.2800	0.2480
VVZ		0.2735	0.2860
	Wg	0.2830	0.3050
		0.2895	0.2905
		0.2808	0.2740
	Wh	0.2808	0.2740
		0.2895	0.2905
		0.2960	0.2760
		0.2880	0.2620

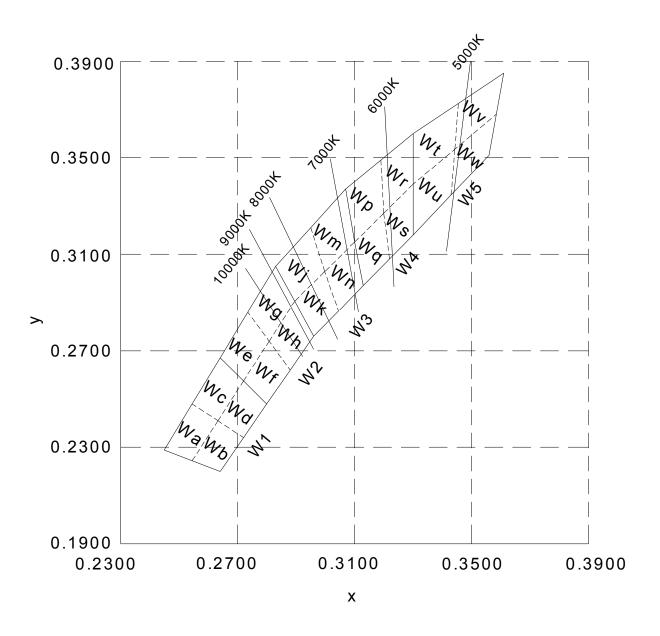
Bin Code	Sub- bin	x	у
	Wj	0.2830	0.3050
		0.2950	0.3210
		0.2998	0.3028
		0.2895	0.2905
	Wk	0.2895	0.2905
		0.2998	0.3028
	VVK	0.3045	0.2865
W3		0.2960	0.2760
VVS		0.2950	0.3210
	Wm	0.3070	0.3370
	VVIII	0.3100	0.3150
		0.2998	0.3028
		0.2998	0.3028
	Wn	0.3100	0.3150
	VVII	0.3130	0.2970
		0.3045	0.2865
		0.3070	0.3370
	Wp	0.3185	0.3485
	VVP	0.3200	0.3270
		0.3100	0.3150
	Wq	0.3100	0.3150
		0.3200	0.3270
		0.3215	0.3075
W4		0.3130	0.2970
***	Wr	0.3185	0.3485
		0.3300	0.3600
		0.3300	0.3390
		0.3200	0.3270
	Ws	0.3200	0.3270
		0.3300	0.3390
		0.3300	0.3180
		0.3215	0.3075

Bin Code	Sub- bin	х	у
	Wt	0.3300	0.3600
		0.3455	0.3725
		0.3443	0.3535
		0.3300	0.3390
	Wu	0.3300	0.3390
		0.3443	0.3535
		0.3430	0.3345
W5		0.3300	0.3180
VVJ	Wv	0.3455	0.3725
		0.3610	0.3850
		0.3585	0.3680
		0.3443	0.3535
	Ww	0.3443	0.3535
		0.3585	0.3680
		0.3560	0.3510
		0.3430	0.3345

Tolerance of measurement of the color coordinates is ± 0.01 .

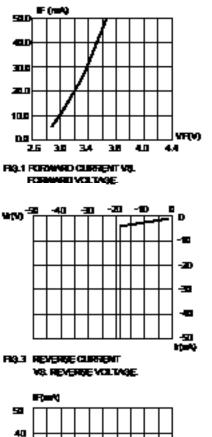


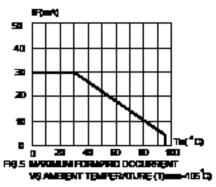
CIE Chromaticity Diagram

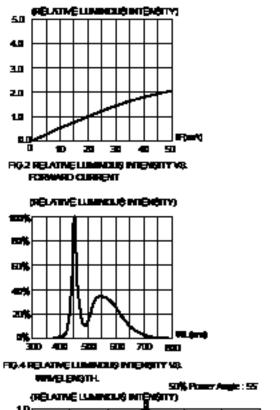


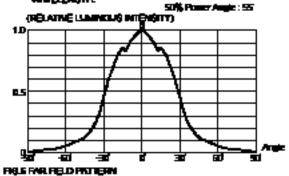


Graphs









The above data are collected from statistical figures that do not necessarily correspond to the actual parameters of each single LED. Hence, these data will be changed without further notice.



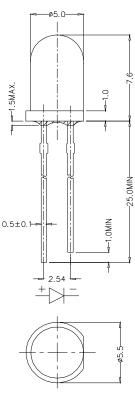
Mechanical Dimensions

All dimensions are in mm. Tolerance is ± 0.25 mm unless otherwise noted.

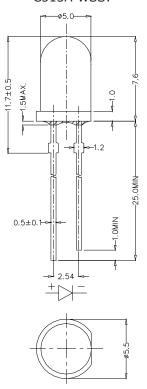
An epoxy meniscus may extend about 1.5 mm down the leads.

Burr around bottom of epoxy may be 0.5 mm max.

C513A-WSN:



C513A-WSS:



Notes

RoHS Compliance

The levels of environmentally sensitive, persistent biologically toxic (PBT), persistent organic pollutants (POP), or otherwise restricted materials in this product are below the maximum concentration values (also referred to as the threshold limits) permitted for such substances, or are used in an exempted application, in accordance with EU Directive 2002/95/EC on the restriction of the use of certain hazardous substances in electrical and electronic equipment (RoHS), as amended through April 21, 2006.

Vision Advisory Claim

Users should be cautioned not to stare at the light of this LED product. The bright light can damage the eye.

www.cree.com/ledlamps



Package

Features:

- The LEDs are packed in cardboard boxes after packaging in normal or anti-electrostatic bags.
- Cardboard boxes will be used to protect the LEDs from mechanical shock during transportation.
- The boxes are not water-resistant, and they must be kept away from water and moisture.
- The Bulk Pack types of packaging.
- Max 500 pcs per bag.

